

AMH1K-60DRZT1

The AquaMotion ODR Valve is a small, quiet, lead free stainless/brass valve that when mounted at the furthest point of hot water usage from the a hot water heater.

It acts in conjunction with a circulator to supply hot water continuously to the

point of use. The ODR valve mounts below a fixture between the hot and cold supply lines. When the built-in timer on the circulator is set to run, hot water is delivered to the ODR valve.

Cooling hot water in the hot water supply line is bled into the cold supply line which returns it to the tankless heater. As hotter water reaches the ODR valve it begins to close until a 95°F temperature is reached at which point the valve automatically adjusts to maintain this temperature. In addition to the ODR valve a bypass hose is connected from the circulator in the hot supply line that returns hot water to the cold supply line to the . tankless heater. When the tankless heater senses flow from the bypass it will fire until

the water entering the tankless reaches the tankless preset max incoming water temperature at which point the tankless stops firing. When the temperature of the water being returned through the pump bypass cools and reaches the preset limit of the tankless the tankless will refire. The circulator is equipped with a built-in timer that can be set for On, Off and Timer



Data Sheet SD119	1/25/21
SUBMITTAL DA	ATA APPROVAL
For:	
Date Submitted:	
Date Approved:	

US DESIGN • US BUILT

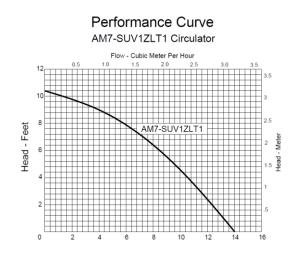
Model Number:

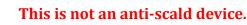
Submittal



EFFECTIVE

Quantity:





Materials of Construction

operation

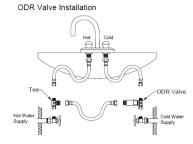
Pump Housing (volute)	Stainless Steel
Motor Housing	
Impeller	Composite
Seals & Gaskets	Silicone & EPDM
Internal Wetted Surfaces	Stainless Steel
Shaft	Ceramic
Bearings	Carbon Impregnated Bras
Technical Data	

Max Operating Pressure	.125 psi
Max Ambient Temperature	104 F
Min. Inlet Pressure	2 psi
Max. Water Temperature	230 F

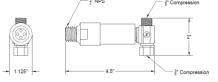
Electrical Data

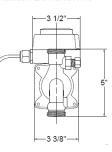
Voltage	
Current	0.6 A

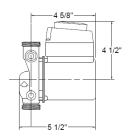
Note: Circulator Unions are 1" Male IP, bypass is 3/8" compression. Line cord is 10' with a 3-prong grounded 115V plug. The under-sink valve and Tee connections are 3/8" compression x 3/8" compression x ½" NPS.





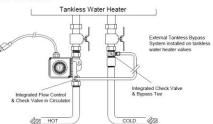






AquaMotion, Inc. 88C Jefferson Blvd, Warwick, RI 02888 • Phone: 401-785-3000 • Fax: 401-785-3033 info@AquaMotionHVAC.com • www.AquaMotionHVAC.com

Circulator Installation



Circulator Dimensions